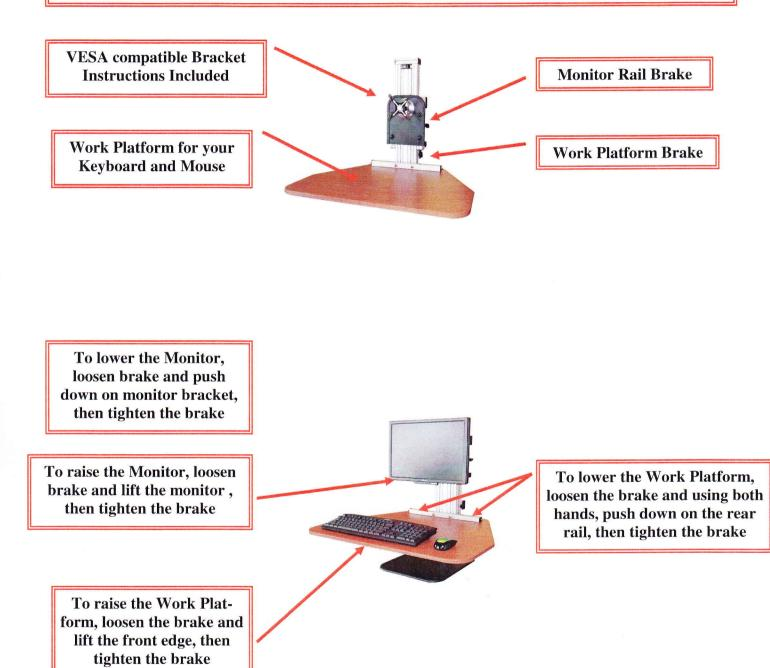

The Kangaroo Pro

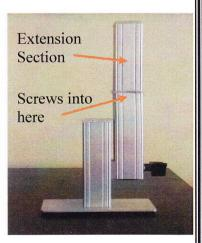
The Kangaroo Pro is designed to hold (1) LCD Monitor on the VESA compatible bracket and your Keyboard and Mouse on the Work Platform. Your *Kangaroo Pro* is shipped in the down position with the Work Platform Brake tightened. *The Kangaroo Pro* has (2) springs that assist in raising your unit to the standing position and work best when your Monitor and Keyboard are in place. This reduces the amount of pressure needed to lower the unit. Always push down with both hands on the horizontal rear rail when lowering the work platform.



Maximum Size LCD Monitors 30" and Weight of 15 lbs Any questions about *The Kangaroo Pro* Contact us at info@ergodesktop.com

Ergo Desktop Home of The Kangaroo







Your adjustable height desk unit comes with an adjustable leg that can be used to give you maximum stability when you are using "The Kangaroo" in the standing position.

Raise The Kangaroo work surface to your desired standing height and tighten the work surface brake.

Place the adjustable leg under the work surface and loosen the adjustable leg brake.

Extend the adjustable leg until it engages the bottom of the work surface and then tighten the adjustable leg brake.

The leg is shipped with the extension section installed to give you additional height adjustment. If this is too tall for your application, simply unscrew the extension section.

Always remove leg brace before lowering the work surface.